

TELEDYNE HASTINGS INSTRUMENTS Everywhereyoulook[™]

HFC-D-308A Digital Flow Controller HFM-D-306A Digital Flow Meter HFM-306 Analog Flow Meter

FEATURES

- Available Flow Ranges:
 0-2500 slm to 0-10,000 slm (N2)
- Accuracy in Nitrogen
 HFC-D-308 ±(0.5% Rdg + 0.2% FS)
 HFM-D-306 ±(0.5% Rdg + 0.2% FS)
 HFM-306 ±(2% FS)
- Operating Pressure to 300 PSI
- NIST Traceable Calibration
- RS232/RS485 (Digitals Only)
- Totalized Flow (Digitals Only)

APPLICATIONS

- Alternate Energy
- Fuel Cell R&D
- Secondary Calibration Reference

TELEDYNE HASTINGS INSTRUMENTS

Everywhereyoulook

- Specialty Gas Delivery
- Custody Transfer

BENEFITS

- Enhanced Accuracy
- Superior Linearity
- Rapid Settling Time

ligh Flow Meters & Controllers







Description

Teledyne Hastings Instruments products represent over 70 years of experience in the design and manufacture of gas flow instrumentation. The high flow meters and controllers featured in this document are based on the 300 Series line of flow sensors.

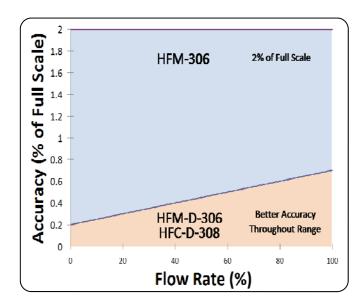
The 300 Series transducer is a patented thermal based flow sensor. This sensor is designed to provide exceptional linear response to changing flow rates. In addition, the electronics associated with the sensor are precisely tuned to give fast response time.

The flow transducer is combined with a laminar flow element to configure the flow meter for the customer. In many flow meters, the major source of error are the non-linearities that occur in the laminar flow element due to entrance and exit effects. However, the 300 Series laminar flow element is designed such that the flow sensing region is far less susceptible to these effects.

There are two models of the high flow 300 Series meters: HFM-306 and HFM-D-306A. The HFM-306 version is accurate to better than $\pm 2.0\%$ of full scale. Instruments are normally calibrated with the appropriate standard calibration gas (air), then a correction factor is used. The digital version, HFM-D-306A, features a microprocessor-based circuitry which linearizes the flow response and provides the user with excellent accuracy (see chart).

The HFC-D-308A is a digital mass flow controller based on the HFM-D-306A technology. The digital capability enables the unit to provide fast valve response and flow control which can be optimized for applications up to 10,000 SLM of air flow.

Teledyne Hastings is recognized throughout the world as a leader in high flow instrumentation. Our infrastructure (see photo), metrology capabilities, and employees provide our customers with outstanding service. Our application engineers can help you review your system requirements and work with you to provide a solution.





High Flow Specialists

Specifications & Standards

	HFC-D-308A	HFM-D-306A	HFM-306
Performance			
Full Scale Flow Ranges (N ₂)	2,500 to 10,000 SLM	2,500 to 10,000 SLM	2,500 to 10,000 SLM
Microprocessor-based Enhanced Accuracy and Digital Features	YES	YES	NO
Accuracy ¹	± (0.5% Rdg + 0.2% FS)	± (0.5% Rdg + 0.2% FS)	± 2% FS
Repeatability	± 0.15% of FS	± 0.15% of FS	± 0.15% of FS
Operating Temperature	-20° - 70°C	-20° - 70°C	-20° - 70°C
Warm up time	30 min optimum accuracy 2 min for \pm 5% of full scale	30 min optimum accuracy 2 min for ± 5% of full scale	30 min optimum accuracy 2 min for \pm 5% of full scale
Temperature Coefficient of Zero	Auto-zero when Valve is Closed	Maximum ±0.2%(FS)/°C (-20—70°C)	Maximum ±0.2%(FS)/°C (-20—70°C)
Temperature Coefficient of Span	Maximum ±0.1%(Rdg)/°C (-20—70°C)	Maximum ±0.1%(Rdg)/°C (-20—70°C)	Maximum ±0.08%(Rdg)/°C (-20—70°C)
Operating Pressure -Maximum	300 psig	300 psig	300 psig
Electrical			
Voltage	± 12, ± 15, 24 VDC (11-36 VDC)	± 12, ± 15, 24 VDC (11-36 VDC)	± 15 VDC @ ± 55 mA
Power	6.7 W	3.1 W	3.1 W
Physical			
Weight (approx.)	37.0 lb (16.8 kg)	30 lb (14 kg)	30 lb (14 kg)
Wetted Materials	316 SS, 302 SS, Ni 200, Viton® (Optional Buna-N®), Kalrez, PTFE	316 SS, 302 SS, Ni 200, Viton® (Optional Buna-N®), PTFE	316 SS, 302 SS, Ni 200, Viton® (Optional Buna-N®), PTFE

1. See Note in Flow Range/Gas Selection section

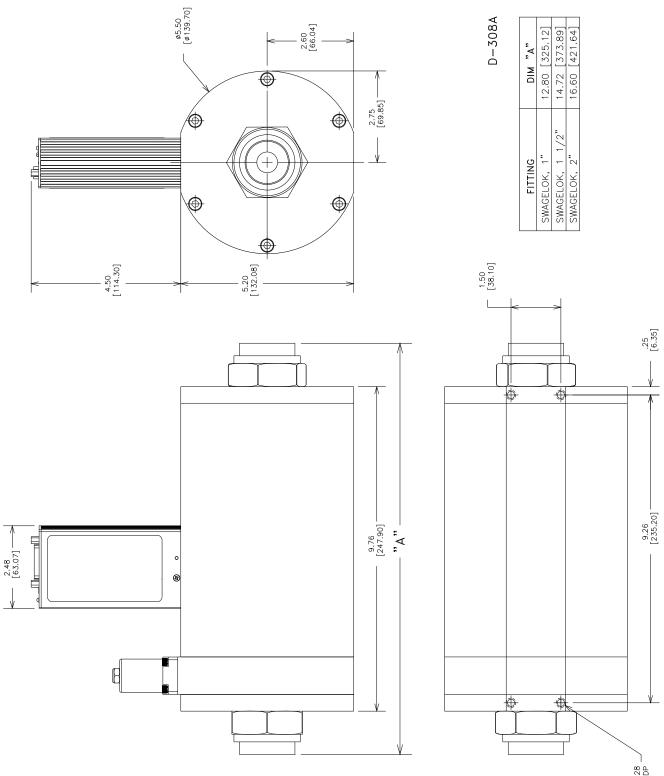
Standards

- European Pressure Equipment Directive (PED) 97/23/EC
- EN61010-1 Safety of Electrical Equipment for Measurement, Control and Laboratory Use
- EN 61326:1997/A2:2000 Radiated Emissions (Note: for Mounted Electronics ONLY)
- EN 61326:1997/A2:2000 Conducted Emissions
- EN 61000-4-2:1995/A2:2000 Electrostatic Discharge
- EN 61000-4-3:1995/A2:2000 Radiated RF Immunity
- EN 61000-4-4:1995/A2:2000 Electrical Fast Transient/Burst
- EN 61000-4-6:1996/A2:2000 Conducted RF
- EN 61000-4-8:1993/A2:2000 Magnetic Field
- EN 61000-4-9:1994/A2:2000 Voltage Dips

Hastings Instruments reserves the right to change or modify the design of its equipment without any obligation to provide notification of change or intent to change.

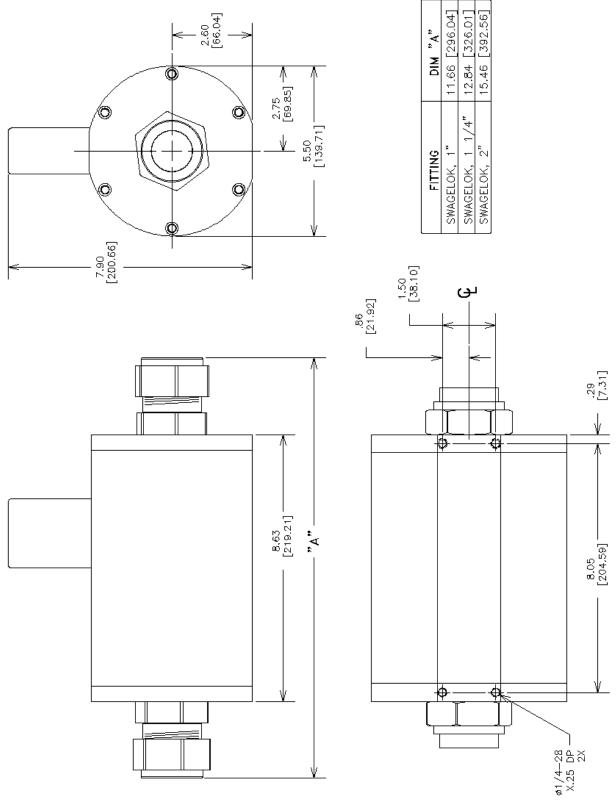
Viton® is a registered trademark of DuPont Performance Elastomers Kalrez® is a registered trademark of DuPont Performance Elastomers Buna-N® is a registered trademark of E.I. DuPont de Nemours & Co.

Outline Drawing HFC-D-308A



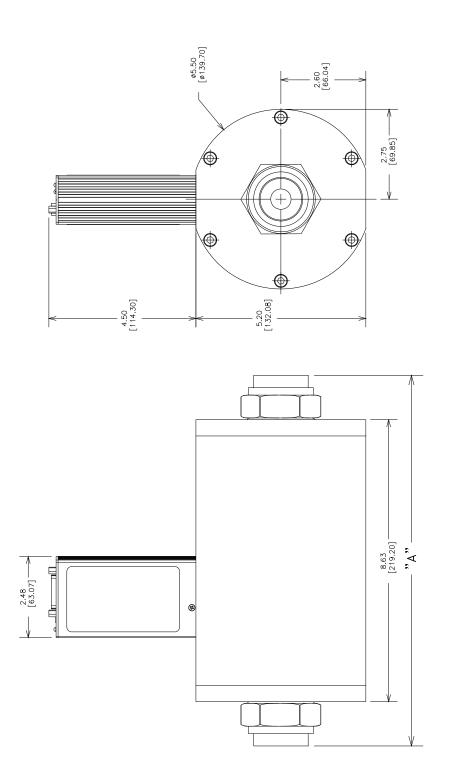
1/4-28 x.25 DP -

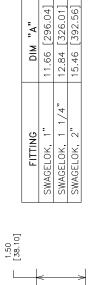
Outline Drawing /HFM-306




D-306A

Outline Drawing HFM-D-306A







Selection Chart

Model Number	Pinout	Output	Fittings	Seals	Pressure	Cal	Digital
HFM-D-306A / HFC-D-308A							
Pinout 01 Pinout H (Std) Output 01 0-5 Volt (Std) 02 0.10 Volt							
02 0-10 Volt 03 4-20 mA 04 0-20 mA							
Fittings 01 1" Compression 02 1 1/2" Compression 03 2" Compression (Std)							
Seals 01 Viton [®] (Std) 04 Buna-N [®]							
Pressure 01 300 psig (Std)							
Calibration 01 1 NIST Traceable Calibra 02 2 NIST Traceable Calibra 03 3 NIST Traceable Calibra 04 4 NIST Traceable Calibra 05 5 NIST Traceable Calibra 06 6 NIST Traceable Calibra 07 7 NIST Traceable Calibra 08 8 NIST Traceable Calibra	tion Reports tion Reports tion Reports tion Reports tion Reports tion Reports						
Digital							

	Digital		
	01	RS232 (Std)	
ſ	02	RS485	

Selection Chart

	Model Number	Pinout	Output	Fittings	Seals	Pressure	Cal
	HFM-306						
01 Pinc	Pinout ut H (Std) Output						
	Volt (Std)) mA						
02 1 1/	ompression 2" Compression ompression (Std)						
04 Bun	Seals [®] (Std) a-N [®]						
	Pressure psig (Std)						
	Calibration T 5 Point (Standard)						
03 NIS	T 10 Point T 20 Point ve w/ Polynomial Equati	on					

Accessories



Flow Transducer Cable Part Numbers: Connect Hastings Power Supply to Hastings Flow Meters & Flow Controllers

AF-4-AM	4' Cable
AF-8-AM	8' Cable
AF-25-AM	25' Cable
AF-50-AM	50' Cable
AF-100-AM	100' Cable
AF-200-AM	200' Cable



Serial Communication Cable:

CB-RS232-RJ12

RS232 Cable (9-Pin "D" Female to RJ12)



Serial Converter: USB to RS232

CB-USB-RS232

30 cm Cable (USB to 9-Pin "D" Male)



Telephone: (757) 723-6531 Toll Free: (800) 950-2468 Fax: (757) 723-3925 World Wide Web: http://www.teledyne-hi.com E-mail: hastings_instruments@teledyne.com P.O. Box 1436 Hampton, VA 23661

